







CORRUGATED DECKING



Description

Cogan corrugated decking is a steel underlay used to reinforce resin board and concrete flooring. Complete with a galvanized top side and white underside, corrugated steel decking is available in three different gauges for your convenience.

PRODUCT INFORMATION

Specifications

Gauges 18GA, 20GA, 22GA

Decking Width 3'-0"

Decking Length 4'-0", 8'-0", 9'-0", 10'-0", 11'-0", 12'-0",


13'-0", 14'-0", 15'-0", 16'-0"

Finish Galvanized, white underside

Application Flooring
















DETAILS

Please consult the tables below for further information regarding properties and load capacity.

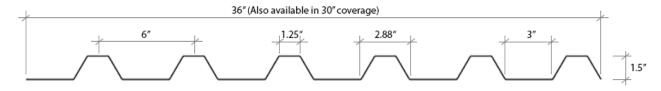


| Gauge | Size | ITEM# |
|-------|----------|---------|
| 18ga | 3' x 4' | SD1834 |
| 18ga | 3' x 8' | SD1838 |
| 18ga | 3' x 9' | SD1839 |
| 18ga | 3' x 10' | SD18310 |
| 18ga | 3' x 11' | SD18311 |
| 18ga | 3' x 12' | SD18312 |
| 18ga | 3' x 13' | SD18313 |
| 18ga | 3' x 14' | SD18314 |
| 18ga | 3' x 15' | SD18315 |
| 18ga | 3' x 16' | SD18316 |

| Gauge | Size | ITEM# |
|-------|----------|---------|
| 20ga | 3' x 4' | SD2034 |
| 20ga | 3' x 8' | SD2038 |
| 20ga | 3' x 9' | SD2039 |
| 20ga | 3' x 10' | SD20310 |
| 20ga | 3' x 11' | SD20311 |
| 20ga | 3' x 12' | SD20312 |
| 20ga | 3' x 13' | SD20313 |
| 20ga | 3' x 14' | SD20314 |
| 20ga | 3' x 15' | SD20315 |
| 20ga | 3' x 16' | SD20316 |

| Gauge | Size | ITEM# |
|-------|----------|---------|
| 22ga | 3' x 4' | SD2234 |
| 22ga | 3' x 8' | SD2238 |
| 22ga | 3' x 9' | SD2239 |
| 22ga | 3' x 0' | SD22310 |
| 22ga | 3' x 11' | SD22311 |
| 22ga | 3' x 12' | SD22312 |
| 22ga | 3' x 13' | SD22313 |
| 22ga | 3' x 14' | SD22314 |
| 22ga | 3' x 15' | SD22315 |
| 22ga | 3' x 16' | SD22316 |

CORRUGATED DECKING SIDEVIEW







cogan.com

DETAILS

Load Table

Please consult the tables below for further information regarding properties and load capacity.

| Section Prop | perties | (Per F | (Per Foot of Width) | | | | | | | | | |
|-------------------------|---------------|-----------------|---------------------|--------|---------------------------------|--|------|---------|------|--|--|--|
| Base Steel Thickness | Weight G90 | Yield Stress | _ | | Deflection Moment of Inertia | Specified Web Crippling Data (lb. End End Interior Interi | | | | | | |
| (in.) | (psf) | (ksi) | | | Mid Span (in ⁴) | Pe1 | Pe2 | Pe2 Pi1 | | | | |
| 0.018 | 1.04 | 33 | 0.0940 | 0.0888 | 0.0985 | 54.1 | 13.5 | 105 | 17.9 | | | |
| 0.024 | 1.36 | 33 | 0.136 | 0.127 | 0.132 | 102 | 25.5 | 197 | 33.4 | | | |
| 0.030 | 1.69 | 33 | 0.175 | 0.162 | 0.165 | 165 | 41.3 | 318 | 54.1 | | | |
| 0.036 | 2.02 | 33 | 0.208 | 0.198 | 0.197 | 244 | 61.1 | 470 | 79.8 | | | |
| | | | | | | | | | | | | |

| Live Load F | actor = 1.5; | Importance Fa | actor = 0.90; I | mportance C | Category = 1 | .0 |
|-------------|--------------|---------------|-----------------|-------------|--------------|----|
| | | | | | | _ |

| Span | | 1-Span Base Steel Thickness (in.) | | | | E | 2-Span Base Steel Thickness (in.) | | | | 3-Span Base Steel Thickness (in.) | | | |
|-------|-----------------------|--------------------------------------|-----|-------|-------|-------|--------------------------------------|-----|-----|-------------------------------|--------------------------------------|-----|-----|-----|
| (in.) | 0.018 0.024 0.030 | | | 0.030 | 0.036 | 0.018 | 0.018 0.024 0.030 0.036 | | | 0.018 0.024 0.030 0.036 | | | | |
| 48 | S | 78 | 112 | 144 | 172 | 73 | 105 | 134 | 164 | | 92 | 131 | 167 | 205 |
| 46 | D | 149 | 200 | 250 | 299 | 358 | 480 | 599 | 717 | | 282 | 378 | 472 | 565 |
| | S | 61 | 88 | 114 | 136 | 58 | 83 | 106 | 129 | | 72 | 103 | 132 | 162 |
| 54 | D | 105 | 140 | 175 | 210 | 251 | 337 | 421 | 504 | | 198 | 266 | 331 | 397 |
| | S | 50 | 72 | 92 | 110 | 47 | 67 | 86 | 105 | | 59 | 84 | 107 | 131 |
| 60 | D | 76 | 102 | 128 | 153 | 183 | 246 | 307 | 367 | | 144 | 194 | 241 | 289 |
| | S | 41 | 59 | 76 | 91 | 39 | 55 | 71 | 87 | | 48 | 69 | 89 | 108 |
| 66 | D | 57 | 77 | 96 | 115 | 138 | 185 | 230 | 276 | | 108 | 145 | 181 | 217 |
| | S | 34 | 50 | 64 | 76 | 33 | 47 | 60 | 73 | | 41 | 58 | 74 | 91 |
| 72 | D | 44 | 59 | 74 | 89 | 106 | 142 | 177 | 213 | | 84 | 112 | 140 | 167 |
| | S | 29 | 42 | 55 | 65 | 28 | 40 | 51 | 62 | | 35 | 50 | 63 | 77 |
| 78 | D | 35 | 47 | 58 | 70 | 83 | 112 | 140 | 167 | | 66 | 88 | 110 | 132 |
| | S | 25 | 37 | 47 | 56 | 24 | 34 | 44 | 53 | | 30 | 43 | 55 | 67 |
| 84 | D | 28 | 37 | 47 | 56 | 67 | 90 | 112 | 134 | | 53 | 71 | 88 | 105 |
| | S | 22 | 32 | 41 | 49 | 21 | 30 | 38 | 47 | | 26 | 37 | 48 | 58 |
| 90 | D | 23 | 30 | 38 | 45 | 54 | 73 | 91 | 109 | | 43 | 57 | 72 | 86 |
| 00 | S | 19 | 28 | 36 | 43 | 18 | 26 | 33 | 41 | | 23 | 33 | 42 | 51 |
| 96 | D | 19 | 25 | 31 | 37 | 45 | 60 | 75 | 90 | | 35 | 47 | 59 | 71 |
| 102 | S | 17 | 25 | 32 | 38 | 16 | 23 | 30 | 36 | | 20 | 29 | 37 | 45 |
| 102 | D | 16 | 21 | 26 | 31 | 37 | 50 | 62 | 75 | | 29 | 39 | 49 | 59 |
| 108 | S | 15 | 22 | 28 | 34 | 14 | 21 | 26 | 32 | | 18 | 26 | 33 | 40 |
| 108 | D | 13 | 18 | 22 | 26 | 31 | 42 | 53 | 63 | | 25 | 33 | 41 | 50 |

Notes:

- Steels conforms to ASTM A653.
- Section properties are in accordance with CSA-S136-07.
- Values in row "S" are based on strength.
- Values in row *D* are based on a deflection limit of 1/180 of the span.
- Web crippling not included in strength values.
- Contact the sales department for stocked colours and gauges.
- 7. The load table contained on this data sheet was prepared by Dr. R.M. Schuster P.Eng. Professor Emeritus of Structural Engineering, University Waterloo, Ontario, Canada.