

HLWG

HLWG Series Exit/Emergency Wire Guards

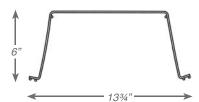


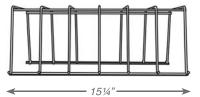
Project:	
Catalog#:	
Approved by:	

Features

- Durable 9-gauge steel construction.
- Mounting hardware provided for easy field installation.

Dimensions





HLWG1

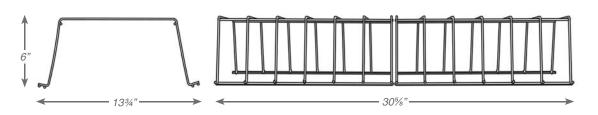
Features

Dimensions

- Durable 9-gauge steel construction.
- Mounting hardware provided for easy field installation.



HLWG2



Ordering Information

Model Number	For use with*	Dimensions
HLWG1	Emergency Lights and Exit Signs	13.5″ x 15″ x 6″
HLWG2	Combo Units	13″ x 30″ x 6″

*Exceptions will apply, consult factory before ordering